
Alibo IDP Site

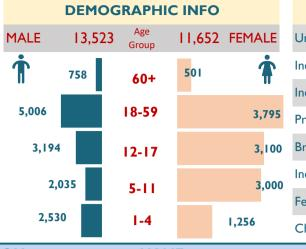
Jarte Jardega, Horo Gudru Wellega Zone, Oromia

DTM SID: #N/A CCCM SID: #N/A



ABOUT THE TOOL





PEOPLE WITH SPECIAL NEEDS	
Inaccompanied children	1560
ndividuals with Disabilities	141
ndividuals with mental illness	124
regnant women	400
reastfeeding/lactating women	270
ndividuals with chronic illnesses	495
emale Headed Households	50
Children Headed Households	514

Service monitoring and coordination aim to uphold standards and hold agencies accountable for provision of services and assistance. Where performance levels are poor and quality and quantity inadequate, the Site Management Agency with the support of the Sector lead agency as appropriate, has a duty to advocate strongly for conformity to agreed standards and guaranteed delivery of

TOTAL HH			5752	2,035	5-11	3,000	Female Headed Households	50	minimal levels	of assistance.
TOT	AL INDIVIDU	ALS	25175	2,530	1-4	1,256	Children Headed Households	514		
F	POSITION		ORGANIZATIO		NAME		PHONE		EM/	AIL
		CCM Officer	Gurmuu	Gibe Hatahı	1		0913722594	gibe.hatahu@gur	muuda.org	
	FSS	Focal Point	No partner	No Name			No Phone	No Email		
		Focal Point	SOS SAHEL ETHIOPIA	Wandimu K	lusa		0967398716	wandimu@gmail.	.com	
		Focal Point Focal Point	No Partner No Partner	No Name No Name			No Phone No Phone	No Email No Email		
		Focal Point	No Partner	No Name			No Phone	No Email		
	Education	Focal Point	No Partner	No Name			No Phone	No Email		
	Health	Focal Point	No Partner	No Name			No Phone	No Email		
				SECTORAL S	TANDARD	S		STANDAI	RD	ACHIEVED
		IDP Commit	tee(s) have been formed	or IDPs meaningfu	lly represente	d in Kebele/Camp Co	ommittee	Yes		Yes
		Total number	er of IDPs in the communi	ty representation	structure(cam	p committees)		N/A		10
	СССМ	% of women	n represented in Commun	ity Representation	Structure(s)			≥35%	•	20%
	CCCIVI	% of people	with special needs (PWSI	Ns) and minority gr	oups in the co	ommunity representa	ation structure (camp committees	10%		20%
		Community	representation committe	es trained in CCCN	/1?			Yes		Yes
		Number of s	site coordination meeting	s conducted at site	last month.			At least 1		0
		E-SNFI cluste	er partner present in site					Yes		No
	E-SNFI	Average are	a (in sq. meters) per pers	on	≥3.5 m ²		3000 Sq. M Per Ind			
		Emergency	shelter materials been dis	tributed				Yes	•	No
		% of children	n regularly attending prin	nary school				100%		0%
EDUCAT	UCATION	Education cl	luster partner agency pre	sent at site				Yes		No
	CATION	Distance of	education facilities from s	On-Site/ Less tha	n 1 KM	1-5 Km				
		Number of t	temporary learning cente	rs				N/A		0
		Food cluster	r partner present.					Yes		No
	FOOD	IDPs have accesss to food distribution in less than a month							onth •	More than 2 month
		IDPs has acc	ess to a market					Yes	•	Partially
		Functional h	nealth facility in the Kebel	e				At least 1		2
1	HEALTH	Health clusto	er partner present in site		Yes		No			
		Distance of I	health facility from site		On-Site/ Less tha	n 1 KM	On-site			
		Was a MUA	C screening conducted in	this Kebele in the l	last month/tw	o months?		Yes		No
NU	UTRITION	# of children	n identified with SAM (<12	L5mm MUAC)				N/A		0
		# of children	n identified with GAM (<1	25mm MUAC)				N/A		0
		Nutrition clu	uster partner present in si	te				Yes	•	No
		Humanitaria	an protection actor (CP, G	BV, HLP or general	protection) p	resent and providing	services in the last month	Yes		Yes
		Child Protec	tion social workers prese	nt/working in the I	Kebele			At least 1		1
PR	OTECTION	# of persons	s provided with information	on on protection ris	sks (including	Child Protection, GB	V risk mitigation and HLP issues)	N/A		1
		Protection n	nonitoring taking place in	site				Yes		No
		Women and	d children safe spaces avai	lable in site				Yes		No
		MHPSS prov	vision in site					Yes		No
		WASH cluste	er partner present in site					Yes		No
		# of function	nal latrines avaiable on sit	е				50 inds. per la	trine 🛑	16 (1573 Inds/Latrine)
# of fun			nal showers/bathing spac	es available				50 inds. per cu	ibicle	0

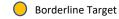
WASH

Stagnant water pits/potholes observed

Hygiene kits distribution to households within last month

Dignity kits distribution to women in site within last month

Solid waste disposal pits in site









40 HH per Pit

Less than a month

Less than a month

No





0 HH per pit

More than 2 month More than 2 month

No




Hagamsa

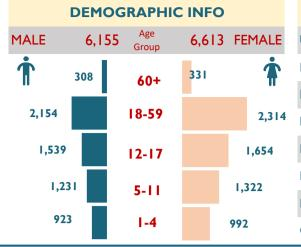
Amuru, Horo Gudru Wellega Zone, Oromia

DTM SID: #N/A CCCM SID: #N/A



ABOUT THE TOOL





PEOPLE WITH SPECIAL NEEDS	
Unaccompanied children	166
Individuals with Disabilities	267
Individuals with mental illness	21
Pregnant women	203
Breastfeeding/lactating women	400
Individuals with chronic illnesses	135
Female Headed Households	50
Children Headed Households	10

Service monitoring and coordination aim to uphold standards and hold agencies accountable for provision of services and assistance. Where performance levels are poor and quality and quantity inadequate, the Site Management Agency with the support of the Sector lead agency as appropriate, has a duty to advocate strongly for conformity to agreed standards and guaranteed delivery of minimal levels of assistance.

a	POSITION	ORGANIZATION	NAME	PHONE	EMAII
	CCCM Officer	Gurmuu	Gibe Hatahu	0913722594	gibe.hatahu@gurmuuda.org
ш	FSS Focal Point	No partner	No Name	No Phone	No Email
	Protection Focal Point	SOS SAHEL ETHIOPIA	Wandimu Kusa	0967398916	wandimu@gmail.com
	SNFI Focal Point	No Partner	No Name	No Phone	No Email
	WASH Focal Point	No Partner	No Name	No Phone	No Email
	Nutrition Focal Point	No Partner	No Name	No Phone	No Email
	Education Focal Point	No Partner	No Name	No Phone	No Email
	Health Focal Point	No Partner	No Name	No Phone	No Email
		SEC	TORAL STANDARDS		STANDARD

Nutrition	n Focal Point	No Partner	No Name	No Phone	No Email	
Education Focal Point		No Partner	No Name	No Phone	No Email	
Health Focal Point		No Partner	No Name	No Phone	No Email	
			SECTORAL STANDARDS		STANDARD	ACHIEVED
	IDP Committe	ee(s) have been f	ormed or IDPs meaningfully represented i	Yes	Yes	
	Total number	r of IDPs in the co	mmunity representation structure(camp	committees)	N/A	10
СССМ	% of women	represented in Co	ommunity Representation Structure(s)	≥35%	20%	
CCCIVI	% of people v	with special need	s (PWSNs) and minority groups in the com	10%	20%	
	Community r	epresentation co	mmittees trained in CCCM?		Yes	Yes
	Number of si	te coordination n	neetings conducted at site last month.	At least 1	0	
	E-SNFI cluste	r partner present	in site		Yes	No
E-SNFI	Average area	i (in sq. meters) p	er person	≥3.5 m ²	3000 Sq. M Per Ind	
	Emergency sl	helter materials b	een distributed	Yes	No	
	% of children	regularly attendi	ng primary school		100%	0%
EDUCATION	Education clu	uster partner agei	ncy present at site	Yes	No	
EDUCATION	Distance of e	ducation facilities	s from site	On-Site/ Less than 1 KM	1-5 Km	
	Number of te	emporary learning	g centers	N/A	0	
	Food cluster	partner present.			Yes	No
FOOD	IDPs have acc	cesss to food dist	ribution in less than a month	Less than a month	More than 2 month	
	IDPs has acce	ess to a market		Yes	Partially	
	Functional he	ealth facility in the	e Kebele		At least 1	1
HEALTH	Health cluste	r partner present	in site		Yes	No
	Distance of h	ealth facility fron	n site		On-Site/ Less than 1 KM	Off-site
	Was a MUAC	screening condu	cted in this Kebele in the last month/two	months?	Yes	No
NUTRITION	# of children	identified with SA	AM (<115mm MUAC)	N/A	0	
NOTATION.	# of children	identified with G	AM (<125mm MUAC)		N/A	0
	Nutrition clus	ster partner prese	ent in site		Yes	No
	Humanitariar	n protection acto	r (CP, GBV, HLP or general protection) pre	sent and providing services in the last month	Yes	Yes
	Child Protect	ion social worker	s present/working in the Kebele		At least 1	1
PROTECTION	# of persons	provided with inf	ormation on protection risks (including Ch	ild Protection, GBV risk mitigation and HLP issues)	N/A	1
	Protection m	onitoring taking p	place in site		Yes	Yes
	Women and	children safe spa	ces available in site		Yes	No
	MHPSS provi	sion in site		Yes	No	

Women and children safe spaces available in site
MHPSS provision in site
WASH cluster partner present in site

Yes No # of functional latrines avaiable on site 50 inds. per latrine 0 50 inds. per cubicle # of functional showers/bathing spaces available 0

Solid waste disposal pits in site 40 HH per Pit 0 HH per pit More than 2 month Hygiene kits distribution to households within last month Less than a month More than 2 month

Dignity kits distribution to women in site within last month Less than a month Stagnant water pits/potholes observed No













No

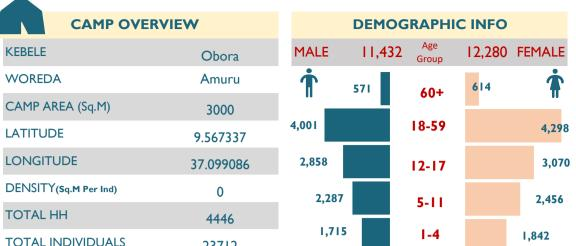
WASH

Obora

Amuru, Horo Gudru Wellega Zone, Oromia

DTM SID: #N/A CCCM SID: #N/A

Camp Managed By:



PEOPLE WITH SPECIAL NEEDS	
Unaccompanied children	1051
Individuals with Disabilities	1319
Individuals with mental illness	140
Pregnant women	2000
Breastfeeding/lactating women	870
Individuals with chronic illnesses	178
Female Headed Households	100
Children Headed Households	145

Service monitoring and coordination aim to uphold standards and hold agencies accountable for provision of services and assistance. Where performance levels are poor and quality and quantity inadequate, the Site Management Agency with the support of the Sector lead agency as appropriate, has a duty to advocate strongly for conformity to agreed standards and guaranteed delivery of minimal levels of assistance.

ABOUT THE TOOL

TOTAL HH			4446					Female Headed Households	100	minimal le	vels of assistance.		
ТОТ	TOTAL INDIVIDUALS		23712	1,715	1-4		1,842	Children Headed Households	145				
6	POSITIO	POSITION ORGANIZATION		NIZATION NAME PHONE					EMAIL				
		CCM Officer	Gurmuu	Gibe Hatahı	ı			0913722594	gibe.hatahu@g	urmuuda.org			
	FSS	Focal Point	No partner	No Name				No Phone	No Email				
		Focal Point	SOS SAHEL ETHIOPIA	Wandimu K	usa			0967398916	wandimu@gm:	ail.com			
		Focal Point	No Partner	No Name				No Phone	No Email				
		I Focal Point Focal Point	No Partner No Name Provided	No Name No Name				No Phone No Phone	No Email No Email				
		Focal Point	No Partner	No Name				No Phone	No Email				
		Focal Point	HUNDEE	Ibse Amenu				0921186604	ibseamenu 17@	gmail.com			
				SECTORAL S	TANDARI	DS			STANDA	ARD	ACHIEVED		
		IDP Committ	tee(s) have been formed	or IDPs meaningful	lly represente	ed in Kebe	ele/Camp	Committee	Yes		Yes		
		Total number	er of IDPs in the communi	ty representation s	structure(cam	np commi	ittees)		N/A		10		
	СССМ	% of women	represented in Commun	ity Representation	≥35%		20%						
	CCCIVI	% of people	with special needs (PWSI	Ns) and minority gr	10%		20%						
		Community	representation committe	es trained in CCCM	1?				Yes		Yes		
		Number of s	ite coordination meeting	s conducted at site	At least	:1	0						
		E-SNFI cluste	er partner present in site						Yes		No		
	E-SNFI	Average area	a (in sq. meters) per perso	on					≥3.5 m	2	3000 Sq. M Per Ind		
		Emergency shelter materials been distributed									No		
			n regularly attending prim						100%		0%		
EDUCATION	DUCATION	Education cluster partner agency present at site) No		
		Distance of education facilities from site								nan 1 KM	1-5 Km		
		Number of t	Number of temporary learning centers								0		
		Food cluster partner present.							Yes		No		
	FOOD	IDPs have accesss to food distribution in less than a month								month	More than 2 month		
		IDPs has access to a market									Partially		
			ealth facility in the Kebel	е					At least	1	1		
	HEALTH		er partner present in site						Yes) Yes		
		Distance of health facility from site								nan 1 KM			
			C screening conducted in		ast month/tw	wo month	s?		Yes		No		
N	UTRITION	# of children identified with SAM (<115mm MUAC)									0		
		# of children identified with GAM (<125mm MUAC)									0		
			ister partner present in si						Yes				
						present ar	nd providi	ng services in the last month	Yes		Yes		
		Child Protection social workers present/working in the Kebele								1	1		
PR	OTECTION				sks (including	Child Pro	tection, G	BV risk mitigation and HLP issues)	N/A) No		
			nonitoring taking place in						Yes) No		
			children safe spaces avai	lable in site					Yes				
		MHPSS prov							Yes		No		
			er partner present in site						Yes		No		
			nal latrines avaiable on sit						50 inds. per		0		
# (# of function	# of functional showers/bathing spaces available							cubicle (0		

WASH

Solid waste disposal pits in site

Stagnant water pits/potholes observed

Hygiene kits distribution to households within last month

Dignity kits distribution to women in site within last month









40 HH per Pit

Less than a month

Less than a month

No







0 HH per pit More than 2 month

More than 2 month

No

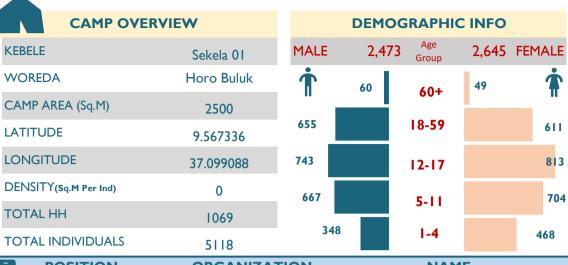
Sekela 01

Horo Buluk, Horo Gudru Wellega Zone, Oromia

DTM SID: #N/A CCCM SID: #N/A



ABOUT THE TOOL

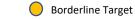


PEOPLE WITH SPECIAL NEEDS	
Unaccompanied children	400
Individuals with Disabilities	27
Individuals with mental illness	58
Pregnant women	300
Breastfeeding/lactating women	232
Individuals with chronic illnesses	280
Female Headed Households	30
Children Headed Households	13

Service monitoring and coordination aim to uphold standards and hold agencies accountable for provision of services and assistance. Where performance levels are poor and quality and quantity inadequate, the Site Management Agency with the support of the Sector lead agency as appropriate, has a duty to advocate strongly for conformity to agreed standards and guaranteed delivery of minimal levels of assistance.

TOTAL INDIVIDU	ALS 5118	348	1-4	Children Headed Ho	ouseholds 13		
POSITIO	ON ORGANIZATIO	N	NAME	РНО	NE	EM	IAIL
POSITIO	CCM Officer Gurmuu	Gibe Hatahu		0913722594	gibe.hatahu@gur	muuda.org	
FSS	Focal Point No partner	No Name		No Phone	No Email		
	Focal Point SOS SAHEL ETHIOPIA			0967398716	wandimu@gmail	.com	
	I Focal Point No Partner	No Name		No Phone	No Email		
	Focal Point No Partner No Name Provided	No Name No Name		No Phone No Phone	No Email No Email		
	n Focal Point No Partner	No Name		No Phone	No Email		
Health	Focal Point HUNDEE	Ibse Amenu		0921186604	ibseamenu I 7@g	mail.com	
		SECTORAL STA	NDARDS		STANDA	RD	ACHIEVED
	IDP Committee(s) have been formed or IDPs meaningfully represented in Kebele/Camp Committee						Yes
	Total number of IDPs in the commu	nity representation stru	cture(camp commi	tees)	N/A		10
CCCNA	% of women represented in Commu	unity Representation Str	≥35%	•	20%		
CCCM	% of people with special needs (PW	SNs) and minority group	committees) 10%		20%		
	Community representation commit	tees trained in CCCM?			Yes		Yes
	Number of site coordination meeting	gs conducted at site last	t month.		At least 1	•	0
	E-SNFI cluster partner present in sit	е			Yes		No
E-SNFI	Average area (in sq. meters) per per	rson	≥3.5 m ²		5 Sq. M Per Ind		
	Emergency shelter materials been of	listributed	Yes		No		
	% of children regularly attending pr	mary school			100%		0%
EDUCATION	Education cluster partner agency pr	Yes	•	No			
	Distance of education facilities from	site	On-Site/ Less tha	n 1 KM	1-5 Km		
	Number of temporary learning cent	ers	N/A		0		
	Food cluster partner present.		Yes		No		
FOOD	IDPs have accesss to food distribution	on in less than a month			Less than a m	onth •	More than 2 month
	IDPs has access to a market		Yes	•	Partially		
	Functional health facility in the Keb	ele			At least 1		1
HEALTH	Health cluster partner present in sit	e	Yes		Yes		
	Distance of health facility from site		On-Site/ Less tha	n 1 KM	Off-site		
	Was a MUAC screening conducted i	n this Kebele in the last	month/two month	5?	Yes		No
NUTRITION	# of children identified with SAM (<	115mm MUAC)	N/A		0		
	# of children identified with GAM (<	·	N/A		0		
	Nutrition cluster partner present in	site	Yes	•	Yes		
	Humanitarian protection actor (CP,	GBV, HLP or general pro	tection) present ar	d providing services in the last m	onth Yes		Yes
	Child Protection social workers pres	ent/working in the Kebe	ele		At least 1		1
PROTECTION	# of persons provided with information	cion on protection risks ((including Child Pro	tection, GBV risk mitigation and I	HLP issues) N/A		1
	Protection monitoring taking place	n site			Yes		No
	Women and children safe spaces av	ailable in site	Yes		No		
	MHPSS provision in site				Yes		No
	WASH cluster partner present in site	2			Yes		No
	# of functional latrines avaiable on s	iite			50 inds. per la	trine 🛑	10 (511 Inds/Latrine)
	# of functional showers/bathing spa	ces available			50 inds. per cu	ıbicle 🛑	0
WASH	Solid waste disposal pits in site				40 HH per I	Pit 🛑	0 HH per pit
	Hygiene kits distribution to househo	olds within last month			Less than a m	onth	More than 2 month
	Dignity kits distribution to women in	Less than a m	onth	More than 2 month			

Stagnant water pits/potholes observed









No





No